

AP/IIBE 611.003.1

AutoPilot[®] M6 Plug-In for IIB Statistics

Version 6.1.1 Installation and User's Guide

CONFIDENTIALITY STATEMENT: THE INFORMATION WITHIN THIS MEDIA IS PROPRIETARY IN NATURE AND IS THE SOLE PROPERTY OF NASTEL TECHNOLOGIES, INC. ALL PRODUCTS AND INFORMATION DEVELOPED BY NASTEL ARE INTENDED FOR LIMITED DISTRIBUTION TO AUTHORIZED NASTEL EMPLOYEES, LICENSED CLIENTS, AND AUTHORIZED USERS. THIS INFORMATION (INCLUDING SOFTWARE, ELECTRONIC AND PRINTED MEDIA) IS NOT TO BE COPIED OR DISTRIBUTED IN ANY FORM WITHOUT THE EXPRESSED WRITTEN PERMISSION FROM NASTEL TECHNOLOGIES, INC.

© 1998–2022 Nastel Technologies, Inc. All rights reserved.

PUBLISHED BY:

RESEARCH & DEVELOPMENT

NASTEL TECHNOLOGIES, INC.

88 SUNNYSIDE BLVD

Plainview, NY 11803

COPYRIGHT © 1998–2022. ALL RIGHTS RESERVED. NO PART OF THE CONTENTS OF THIS DOCUMENT MAY BE PRODUCED OR TRANSMITTED IN ANY FORM, OR BY ANY MEANS WITHOUT THE WRITTEN PERMISSION OF NASTEL TECHNOLOGIES.

DOCUMENT TITLE: AUTOPILOT[®] M6 Plug-In for IIB STATISTICS INSTALLATION AND USER'S GUIDE VERSION: 6.1.1

DOCUMENT RELEASE DATE: MAY 2022

NASTEL DOCUMENT NUMBER: AP/IIBE 611.003.1

CONFIDENTIALITY STATEMENT: THE INFORMATION WITHIN THIS MEDIA IS PROPRIETARY IN NATURE AND IS THE SOLE PROPERTY OF NASTEL TECHNOLOGIES, INC. ALL PRODUCTS AND INFORMATION DEVELOPED BY NASTEL ARE INTENDED FOR LIMITED DISTRIBUTION TO AUTHORIZED NASTEL EMPLOYEES, LICENSED CLIENTS, AND AUTHORIZED USERS. THIS INFORMATION (INCLUDING SOFTWARE, ELECTRONIC AND PRINTED MEDIA) IS NOT TO BE COPIED OR DISTRIBUTED IN ANY FORM WITHOUT THE EXPRESSED WRITTEN PERMISSION FROM NASTEL TECHNOLOGIES, INC.

ACKNOWLEDGEMENTS:

THE FOLLOWING TERMS ARE TRADEMARKS OF NASTEL TECHNOLOGIES CORPORATION IN THE UNITED STATES OR OTHER COUNTRIES OR BOTH: TRANSACTIONWORKS, M6 AUTOPILOT, AUTOPILOT/IT, AUTOPILOT/ENTERPRISE, M6 FOR WMQ, AUTOPILOT/WMQ, M6 WEB SERVER, M6 WEB CONSOLE, AUTOPILOT/WEB, MQCONTROL, MQCONTROL EXPRESS, AUTOPILOT/TRANSACTION ANALYZER, AUTOPILOT/WAS, AUTOPILOT/TRANSACTION MONITOR, AUTOPILOT/OS MONITOR.

THE FOLLOWING TERMS ARE TRADEMARKS OF THE IBM CORPORATION IN THE UNITED STATES OR OTHER COUNTRIES OR BOTH: IBM, MQ, MQSERIES, WEBSPHERE, WEBSPHERE MQ WIN-OS/2, AS/400, OS/2, DB2, AND AIX, Z/OS.

THE FOLLOWING TERMS ARE TRADEMARKS OF HEWLETT-PACKARD IN THE UNITED STATES OR OTHER COUNTRIES OR BOTH: OPENVIEW, HP-UX.

COMPAQ, THE COMPAQ LOGO, ALPHASERVER, COMPAQ INSIGHT MANAGER, CDA, DEC, DECNET, TRUCLUSTER, ULTRIX, AND VAX REGISTERED IN U.S. PATENT AND TRADEMARK OFFICE. ALPHA AND TRU64 ARE TRADEMARKS OF COMPAQ INFORMATION TECHNOLOGIES GROUP, L.P IN THE UNITED STATES AND OTHER COUNTRIES.

SNMPC, SNMPC, WORKGROUP, AND SNMPC ENTERPRISE ARE TRADEMARKS OF CASTLE ROCK COMPUTING IN THE UNITED STATES OR OTHER COUNTRIES, OR BOTH.

SUN, SUN MICROSYSTEMS, THE SUN LOGO, IFORCE, JAVA, NETRA, N1, SOLARIS, SUN FIRE, SUN RAY, SUNSPECTRUM, SUN STOREDGE, SUNTONE, THE NETWORK IS THE COMPUTER, ALL TRADEMARKS AND LOGOS THAT CONTAIN SUN, SOLARIS, OR JAVA, AND CERTAIN OTHER TRADEMARKS AND LOGOS ARE TRADEMARKS OR REGISTERED TRADEMARKS OF ORACLE CORPORATION AND/OR ITS AFFILIATES.

INSTALLANYWHERE IS A REGISTERED TRADEMARK OF ZEROG SOFTWARE IN THE UNITED STATES OR OTHER COUNTRIES, OR BOTH.

THIS PRODUCT INCLUDES SOFTWARE DEVELOPED BY THE APACHE SOFTWARE FOUNDATION (HTTP://WWW.APACHE.ORG/). THE JAKARTA PROJECT" AND "TOMCAT" AND THE ASSOCIATED LOGOS ARE REGISTERED TRADEMARKS OF THE APACHE SOFTWARE FOUNDATION

INTEL, PENTIUM AND INTEL486 ARE TRADEMARKS OR REGISTERED TRADEMARKS OF INTEL CORPORATION IN THE UNITED STATES, OR OTHER COUNTRIES, OR BOTH

MICROSOFT, WINDOWS, WINDOWS NT, WINDOWS XP, .NET, .NET FRAMEWORK AND THE WINDOWS LOGOS ARE REGISTERED TRADEMARKS OF THE MICROSOFT CORPORATION.

UNIX IS A REGISTERED TRADEMARK IN THE UNITED STATES AND OTHER COUNTRIES LICENSED EXCLUSIVELY THROUGH X/OPEN COMPANY LIMITED.

"LINUX" AND THE LINUX LOGOS ARE REGISTERED TRADEMARKS OF LINUS TORVALDS, THE ORIGINAL AUTHOR OF THE LINUX KERNEL. All other titles, applications, products, and so forth are copyrighted and/or trademarked by their respective Authors.

SCO CUSA, SCO DOCTOR, SCO DOCTOR FOR NETWORKS, SCO DOCTOR LITE, SCO GLOBAL ACCESS, SCO MPX, SCO MULTIVIEW, SCO NIHONGO OPENSERVER, SCO OK, THE SCO OK LOGO, SCO OPENSERVER, SCO OPENSERVER, SCO PORTFOLIO, SCO POS SYSTEM, SCO TOOLWARE, AND THE WORLD NEVER STOPS ARE TRADEMARKS OR REGISTERED TRADEMARKS OF CALDERA INTERNATIONAL, INC. IN THE U.S.A. AND OTHER COUNTRIES, ALL RIGHTS RESERVED.

ORACLE® IS A REGISTERED TRADEMARK OF ORACLE CORPORATION AND/OR ITS AFFILIATES

OTHER COMPANY, PRODUCT, AND SERVICE NAMES, MAY BE TRADEMARKS OR SERVICE MARKS OF OTHERS.

Table of Contents

CHAPT	ER 1: INTRODUCTION	1
1.1	How This Guide is Organized	1
1.2	HISTORY OF THIS DOCUMENT	
1.2.	1 User Feedback	1
1.3	RELATED DOCUMENTS	2
1.4	INTENDED AUDIENCE	2
1.5	System Requirements	
1.5.		
1.5.	1	
1.6	TERMS AND ABBREVIATIONS	
1.7	TECHNICAL SUPPORT	
1.8	CONVENTIONS	
CHAPT	ER 2: ABOUT AUTOPILOT/IIB STATISTICS EXPERT	
2.1	INTRODUCTION	
2.1.	5	
2.1.	2 IIB Message Flow Summary	5
CHAPT	ER 3: INSTALLATION & CONFIGURATION	6
3.1	INSTALLATION PREPARATION	
3.1.	1 Installation Materials	6
3.1.	8 5	
3.2	INSTALLATION	
3.2.		
3.2.		
3.2.		7
3.2.		
3.2.	5 Configuring Status Data in IIB	10
CHAPT	ER 4: AUTOPILOT INTEGRATION	
CHAPT	ER 5: AP/IIB STATISTICS EXPERT METRICS	
5.1	Message Flow Statistics Facts	23
5.2	THREAD STATISTICS FACTS	25
5.3	NODE STATISTICS FACTS	
5.4	TERMINAL STATISTICS FACTS	
5.5	STATUS PUBLISHED FACTS	
5.6	RESOURCE PUBLISHED FACTS	
APPENI	DIX A: REFERENCES	
A.1	NASTEL DOCUMENTATION	
A.2	IBM DOCUMENTATION	
A.3	JAVA TM	
APPENI	DIX B: CONVENTIONS	
B.1	TYPOGRAPHICAL CONVENTIONS	
B.2	NAMING CONVENTIONS	
GLOSSA	ARY	

Figures

FIGURE 4-1. DEPLOYMENT TOOL AND NETWORKED NODES	11
FIGURE 4-2. DEPLOY IIB STATISTICS EXPERT	11
FIGURE 4-3. CREATE IIB MONITOR – IBM MQ TAB	12
FIGURE 4-4. CREATE IIB MONITOR – GENERAL TAB	13
FIGURE 4-5. CREATE IIB MONITOR – ABOUT TAB	14
FIGURE 4-6. CREATE IIB MONITOR – DEPENDENCIES TAB	14
FIGURE 4-7. CREATE IIB MONITOR – FACT OPTIONS TAB	15
FIGURE 4-8. CREATE IIB MONITOR – IIB MANAGEMENT TAB	16
FIGURE 4-9. CREATE IIB MONITOR –LOGGING TAB	17
FIGURE 4-10. CREATE IIB MONITOR – RECORDING TAB	18
FIGURE 4-11. CREATE IIB MONITOR – RESTART-RECOVERY TAB	19
FIGURE 4-12. CREATE IIB MONITOR – SECURITY TAB	
FIGURE 4-13. CREATE IIB MONITOR – STREAMING OPTIONS TAB	
FIGURE 5-1. MESSAGE FLOW STATISTICS FACTS	
FIGURE 5-2. THREAD STATISTICS FACTS	
FIGURE 5-3. NODE STATISTICS FACTS	
FIGURE 5-4. TERMINAL STATISTICS FACTS	
FIGURE 5-5. STATUS PUBLISHED FACTS	28
FIGURE 5-6. RESOURCE PUBLISHED FACTS	29

Tables

TABLE 1-1. DOCUMENT HISTORY	1
TABLE 4-1. IIB MONITOR – IIB MQ PROPERTIES	
TABLE 4-2. IIB MONITOR – GENERAL PROPERTIES	
TABLE 4-3. IIB MONITOR – ABOUT PROPERTIES	14
TABLE 4-4. IIB MONITOR – DEPENDENCIES PROPERTIES	
TABLE 4-5. IIB MONITOR – FACT OPTIONS PROPERTIES	
TABLE 4-6. IIB MONITOR – IIB MANAGEMENT PROPERTIES.	
TABLE 4-7. IIB MONITOR – LOGGING PROPERTIES	
TABLE 4-8. IIB MONITOR – RECORDING PROPERTIES	
TABLE 4-9. IIB MONITOR – RESTART-RECOVERY PROPERTIES.	
TABLE 4-10. IIB MONITOR – SECURITY PROPERTIES	20
TABLE 4-11. IIB MONITOR – STREAMING OPTIONS PROPERTIES.	21
TABLE 5-1. MESSAGE FLOW STATISTICS FACTS.	
TABLE 5-2. THREAD STATISTICS PUBLISHED FACTS	
TABLE 5-3. NODE STATISTICS PUBLISHED FACTS	
TABLE 5-4. TERMINAL STATISTICS PUBLISHED FACTS	
TABLE 5-5. STATUS PUBLISHED FACTS	
TABLE 5-6. RESOURCE PUBLISHED FACTS.	
TABLE A-1. NASTEL DOCUMENTATION	
TABLE B-1. TYPOGRAPHICAL CONVENTIONS	
TABLE B-2. AUTOPILOT RELATED NAMING CONVENTIONS	

This Page Intentionally Left Blank

Chapter 1: Introduction

Welcome to the Nastel AutoPilot IBM Integration Bus (IIB) Statistics Expert Plug-in Guide. This guide describes installation and use of the IIB statistics expert. This plug-in is designed to work with AutoPilot, its components, and other plug-ins, and run simultaneously without interference or performance degradation.

1.1 How This Guide is Organized

<u>Chapter 1:</u>	Identifies the users and history of the document. System requirements for this plug-in are outlined. All other system and platform information is listed in the AutoPilot Installation and User's Guides.
<u>Chapter 2:</u>	Contains a brief description of AP IIB Statistics Expert along with the statistics that are collected for message flows.
<u>Chapter 3:</u>	Provides instruction for new installations of the AP IIB Statistics Expert Plug-in.
<u>Chapter 4:</u>	Provides instruction for using the AP IIB Statistics Expert Plug-in.
<u>Chapter 5:</u>	Provides a listing of AP IIB Statistics Expert metrics.
<u>Appendix A:</u>	Provides a detailed list of all reference information required for the installation of AutoPilot.
<u>Appendix B:</u>	Contains conventions used in AutoPilot and documents typographical conventions.
<u>Glossary:</u>	Contains a listing of unique and common acronyms and words and their definitions.

1.2 History of This Document

	Table 1-1. Document History								
Release Date:	Document Number	AutoPilot Version	Summary						
July 2007	AP/WBISTAT 400.001	AP 4.0 or higher	Initial document release						
November 2011	AP/WBISTAT 400.002	AP 6.0 or higher	Update for AutoPilot M6						
August 2014	AP/WBISTAT 600.001	AP 6.0 or higher	General update						
December 2014	AP/WBISTAT 604.001	AP 6.0 or higher	Updated version and release numbers; added description for resource statistic and status data collection (Mantis 6026, 9079, 9957)						
July 2017	AP/IIBE 611.001	AP 6.0 or higher	Additional property tabs (Mantis 14726)						
October 2017	AP/IIBE 611.002	AP 6.0 or higher	Updated introduction (section 2.1)						
June 2018	AP/IIBE 611.003	AP 6.0 or higher	Add z/OS broker commands and errata (Mantis 17720)						
May 2022	AP/IIBE 611.003.1		Updated name of document to Autopilot M6 Plug-in for IBM Integration Bus (IIB) Statistics Installation and User's Guide						

1.2.1 User Feedback

Nastel encourages all Users and Administrators of AutoPilot to submit comments, suggestions, corrections and recommendations for improvement for all AutoPilot documentation. Please send your

comments via e-mail. Send messages to: <u>support@nastel.com</u>. You will receive a written response, along with status of any proposed change, update, or correction.

1.3 Related Documents

The complete listing of related and referenced documents is listed in Appendix A of this guide.

1.4 Intended Audience

The AP IIB Statistics Plug-in Guide is intended for use by installers and administrators of Nastel's AutoPilot and AutoPilot IIB Expert. There are three user groups defined for the purpose of installation and use.

- **Installer:** The installer should be familiar with Java Run Time Environment 1.6.x (JRE 1.6.x) or higher. Procedures for installing software on the target platform such as Windows and/or UNIX. Basic understanding of TCP/IP and WebSphere MQ.
- Administrator: The administrator should have a working knowledge of middleware, TCP/IP, and system management. The Administrator should also have an understanding of Java Runtime Environment (JRE) and TCP/IP. Installation procedures for the platform where AutoPilot is installed (for example, Windows, Linux, UNIX, etc.)
- User: Requires only local operating system operations knowledge and basic knowledge of AutoPilot.

1.5 System Requirements

This section defines system and platform prerequisite support requirements for AP/IIB.

1.5.1 Platforms

AP/IIB Statistics expert is compatible with the following platforms:

- Windows NT/2000 or later/XP
- Unix (Solaris, AIX, HP-UX, Linux)

1.5.2 Other Requirements

AP/IIB requires the following conditions:

- AutoPilot 6.0 or higher.
- Java Run Time Environment 1.6.x (JRE 1.6.x) or higher
- IBM WebSphere Business Integration Message Broker Suite V8 or higher
- Target operating system environment
- Installer may need administrative privileges for the target platform.
- Since communication between IIB and AutoPilot is done via WebSphere MQ it is necessary to have a proper installed WebSphere MQ client on the AutoPilot managed node hosting the expert.

1.6 Terms and Abbreviations

A list of Terms and Abbreviations used in this document is located in the Glossary.

1.7 Technical Support

If you need additional technical support, you can contact Nastel Technologies by telephone or by e-mail. To contact Nastel technical support by telephone, call **(800) 963-9822 ext. 1**, if you are calling from outside the United States dial **001-516-801-2100**. To contact Nastel technical support by e-mail, send a message to <u>support@nastel.com</u>. To access the Nastel automated support system (user id and password required), go to <u>http://support.nastel.com/</u>. Contact your local AutoPilot Administrator for further information.

1.8 Conventions

Refer to <u>Appendix B</u> for conventions used in this guide.

Chapter 2: About AutoPilot/IIB Statistics Expert

2.1 Introduction

AP/IIB Statistics Expert is designed to monitor and manage your IIB environment (also known as message broker). IIB generates internal message flow accounting and statistics information which are processed by the AP/IIB Statistics Expert and integrated into the AutoPilot infrastructure. Communication from the IIB Statistics Expert to AutoPilot is through a WebSphere MQ queue via a WebSphere MQ server connection.

The IIB plugin is compatible with Version 10 and upward (using the integration API).

- The expert connects to MQ using properties on the IBM MQ tab to collect statistics information. It connects to IIB using http using properties from the IIB Options tab to collect status information (when the publish status option is selected).
- Existing WBI plugin instances are not upgraded when applying the expert. If you are migrating from V9, you will need to manually add and configure new experts for V10 instances.
- If you run in a mixed V8/V9 and V10 environment and want to collect status information from BOTH V8/V9 and V10, you will need to run the WBI expert and the IIB expert on different CEP instances that have unique lib folders due to incompatible IBM jar files. The easiest way to do this is to run them on separate servers.
- You are no longer required to use an IBM JRE to collect status information for IIB V10 and above.

2.1.1 Definitions

Broker - Routing and Transformation Engine supporting various protocols such as http, MQ, and files.

Message Flow – A specific logical flow through the message broker which may include logic, transformation, and routing.

Threads - processing threads allocated to an Execution Group which execute the message flows

Execution Group – A grouping of related message flows that provides isolation, performance allocation, and control.

Topic – A hierarchy that describes the context of a specific message.

Subscription – A request to receive posts to all or part of a topic hierarchy.

Queue Manager – A WebSphere MQ service that provides the underlying technology for Message Broker. Required even if the broker does not use WMQ Message Flows.

2.1.2 IIB Message Flow Summary

The expert can collect three distinct types of data from the broker. (See details below.)

Statistics Data

- Message Flow Statistics
- Thread Statistics
- Node Statistics
- Terminal Statistics

Resource Usage

- Execution Group Usage
- Component Usage
 - o JVM, Parsers, etc.

Status Data

- Broker Status
- Execution Groups
- Message Flows

Please refer to the IBM manual for additional information regarding message flow accounting and statistics data:

http://www-01.ibm.com/support/knowledgecenter/SSKM8N_8.0.0/mapfiles/help_home_msgbroker.html.

Chapter 3: Installation & Configuration

3.1 Installation Preparation

This section contains general information related to preparing for and installing the AP/IIB Statistics Expert software.

3.1.1 Installation Materials

Installation can be performed from installation media or by download from the Nastel Resource Center.

3.1.1.1 Technical Documents

Prior to installation, review all text files and installation procedures provided on the Nastel Resource Center. It is recommended that all installation related materials are printed to allow the installer to review prior to installation, and better follow the detailed instructions within.

3.1.2 Licensing Information

A copy of the standard Licensing Agreement is imbedded in the installation software and is provided on the resource center. The formal licensing agreement has been furnished in the purchase agreement package.

3.2 Installation

This section provides instructions for installing AP/IIB Statistics Expert on the compatible platforms. Review all installation related materials prior to commencing installation procedures. Reviewing materials will allow installers to pre-determine installation options and familiarize themselves with associated requirements.

3.2.1 Before Installing AP/IIB

This procedure outlines the typical procedures for installing the AP/IIB Statistics Expert for all supported platforms.

- 1. WebSphere Business Integrator 8.0 or higher.
- 2. Ensure Performance Message Flow accounting and statistics is enabled and detail level is configured according to your needs. (This will be done in <u>section 3.2.3</u>.)
- 3. AutoPilot Managed Node, where AP CEP server is installed, can access the WebSphere MQ Queue manager.
- 4. If the optional IIB status data is required, an IBM JRE must be available to the AutoPilot Server.

3.2.2 Installing the IIB Expert from the Nastel Resource Center

- 1. Download the AP/IIB Statistics Expert Plug-in from the Nastel Resource Center.
- 2. Save your work and logoff AutoPilot.

NOTE: There are no specific logoff procedures required to exit AutoPilot Console.
--

- 3. Stop the Nodes and/or Domain Servers that will be updated as specified in the AutoPilot User's Guide.
- 4. Copy <code>AP_IIB-version.pkg</code> into the <code>[AUTOPILOT_HOME] \updates</code> directory.

	NOTE:	AutoPilot can be installed on a Windows or a Unix machine. If Unix, substitute forward slash '/' in all directory paths.
--	-------	--

5. At the command prompt run: [AUTOPILOT_HOME]\bin\pkgman ..\updates\AP_IIB-verison.pkg

		NOTE:	Make sure there are no errors posted at the bottom of the screen.
--	--	-------	---

6. Verify plug-in installation: [AUTOPILOT_HOME]\bin\pkgman -info. You should see IIB-Plugin in the installed library list.

3.2.3 Configuring Message Flow Accounting and Statistics Data in IIB

The message flow accounting and statistics data is generated by IIB. This functionality is turned off by default and has to be configured by the IIB administration. Please refer to the IBM IIB manual for detailed information about activation of the message flow accounting and statistics data.

3.2.3.1 Activating Statistics Collection

There are two types of data collection:

- archive
- snapshot.

Archive data is for use in longer term sampling of data; that is data you want to collect continuously for general monitoring of message flows. The user defines the data collection interval. The default is 60 minutes. To change this interval use the **mqsichangebroker** command with the $-\mathbf{v}$ parameter.

Snapshot data is the type you want to collect for a short period of time when you are troubleshooting a problem in one or more message flows. The snapshot data is collected every 20 seconds, and you cannot change this interval.

The output format must be xml when used with the expert.

To activate message flow statistics, that is "publish" the data, use the following command:

mqsichangeflowstats

The options set using this command remain active until modified by a subsequent **mqsichangeflowstats** command. The format of the command will be different on distributed and z/OS systems, but the data collected is the same. The command **mqsireportflowstats** can be used to display the current settings.

- To change for archive data, use the **-a** option and for snapshot, use the **-s** option. You can activate both archive and snapshot data collection.
- To change for all execution group and message flows, use **-g -j** option or can specify specific execution groups with **-e** and flows with **-f**.
- Thread (-t) and Node (-n) statistics are optional and should match expert DetailLevel settings.
- Output format must be xml (-o xml).

Sample commands for Windows/Unix/Linux:

mqsichangeflowstats *Broker* -s -g -j -t basic -n basic -o xml -c active

Activate (c active) archive data (-a) snapshot data collection (-s) for all execution groups (-g), all message flows (-j), basic thread statistics (-t basic), basic flow processing node statistics (-n basic), output statistics message format is XML capturing basic data.

mqsichangeflowstats Broker -a -g -j -n advanced -c active

Activate archive data collection (-a) for all execution groups and message flows including advanced node level statistics.

mqsichangeflowstats Broker -a -e EGRP -f MyFlow1 -c active -t basic Activate archive data collection for execution group EGRP and only message flow MyFlow1 include basic thread statistics.

Sample commands for z/OS:

mqsichangeflowstats integration_node_name -a -e "EGRP2" -f MyFlow1 -c inactive

Turn off archiving of accounting data collection for message flow MyFlow1 in integration server (another term for execution group) EGRP2 in a given integration node (another term for a broker).

mqsichangeflowstats integration_node_name -s -g -j -b none

Turn on snapshot statistics (-s) for all message flows (-j) in all execution groups (-g) and specify that the statistics are not to be partitioned according to accounting origin data (-b none).

Sample command using SDSF on z/OS:

F CS71BRK,CS A=YES,G=YES,J=YES,C=ACTIVE,O=XML,T=BASIC,N=ADVANCED

where:

A=YES means collect archive data; use S=YES to collect snapshot data

G=YES means include all execution groups

J=YES means include all message flows

C=ACTIVE means turn on statistics collection; use **C=INACTIVE** to stop statistics collection

O=XML means collect statistics into an XML formatted message

T=BASIC means include message flow process thread related statistics

N=ADVANCED means include message flow node related statistics and terminal related statistics

To see the status of z/OS message flows in an execution group:

F CS71BRK,LIST E='EG0001'

3.2.3.2 Collection Data

To activate data collection, that is "subscribe" to the data, create a subscription based on the following topic structure:

\$SYS/Broker/brokerName/StatisticsAccounting/recordType/ executionGroupLabel/messageFlowLabel

Example Subscriptions:

\$SYS/Broker/Broker1/StatisticsAccounting/#

Subscribes to all data collected for Broker1.

\$SYS/Broker/+/StatisticsAccounting/SnapShot/#

Subscribes to all SnapShot data for any broker.

\$SYS/Broker/Broker2/StatisticsAccounting/+/EGRP/#

Subscription to data for Execution Group EGRP only for Broker2.

The resultant data is then placed on a queue for processing by an application. This queue will be referenced in the broker configuration below.

The topics may be configured to be persistent and to overflow to the dead letter queue by default. This can be changed by creating a topic definition that specifies these options.

3.2.4 Configuring Resource Statistics Data in IIB

Resource statistics are resources used by execution groups. The following are examples of resource statistics usage:

• JVM

NOTE:

- o Identify memory resource issues
- Frequent Garage Collection
- Parsers
 - o Identify Resource cost of a parser
 - o Identify inefficient parser architecture
- Sockets
 - Traffic patterns

3.2.4.1 Activating Resource Statistics Collection

You must activate resource statistics collection; by default, collection is not active. To activate resource statistic collection, that is "publish" the data, use the following command:

mqsichangeresourcestats

Once executed, resource statistic collection is set until reset. The collection interval is fixed at 20 seconds. Data is collected for all or a specific execution group. Commands are similar for distributed and z/OS.

Sample commands:

mqsichangeresourcestats Broker -c active

Activate resource statistics data collection for all execution groups of this broker.

mqsichangeresourcestats Broker -e EGRP -c active

Activate resource statistics data collection for execution group EGRP of this broker.

mqsichangeresourcestats Broker -c inactive

Deactivate resource statistics for all message flows in all execution groups for this broker.

z/OS command in Unix file system to activate resource statistics data collection for all execution groups, all message flows:

/usr/lpp/wmqi/V8R0M0/bin/mqsichangeresourcestats BrokerName -c active

3.2.4.2 Resource Statistics Collection

The topic for each message has the following structure:

\$SYS/Broker/broker_name/ResourceStatistics/execution_group_name

You can set up subscriptions for a specific execution group on a specific broker; for example:

\$SYS/Broker/MB7BROKER/ResourceStatistics/default

You can also use wildcards in the subscriptions to broaden the scope of what is returned. For example, to subscribe to reports for all execution groups on all brokers, use the following values:

\$SYS/Broker/+/ResourceStatistics/#

The resultant data is then placed on a queue for processing by an application. This queue will be referenced in the broker configuration below. The same queue should be used for both message flow and resource statistics data.

3.2.5 Configuring Status Data in IIB

These steps are only necessary when collecting status information which uses the broker CMP (Configuration Manager Proxy) API, renamed to IBM Integration API.

- Copy the CMP API jar from broker to the AutoPilot library, [AUTOPILOT_HOME]/lib.
 For example: C:\Program Files\IBM\MQSI\8.0.0.1\classes\ConfigManagerProxy.jar
- 2. Update atpnode.lax to use an IBM JRE or JDK For example:

Chapter 4: AutoPilot Integration

The following is required to enable AutoPilot to receive facts generated by the message flow accounting and statistics data of IIB.

- 1. Open AutoPilot Console.
- 2. Click 🥨 Deployment Tool to display Directory Viewer (if not already displayed).

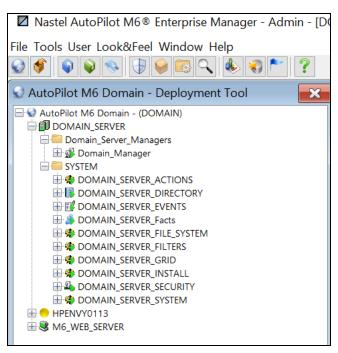


Figure 4-1. Deployment Tool and Networked Nodes

- 3. Right-click the AutoPilot managed node (CEP server), for example HPENVY013 in Figure 4-2, to monitor message flow.
- 4. Click **Deploy Expert > IIB Monitor > IIB Monitor** to open the *Create IIB Monitor* configuration screens.

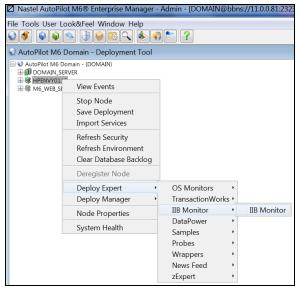


Figure 4-2. Deploy IIB Statistics Expert

5. On the **IBM MQ** tab, complete the input fields as described below. This is required to setup connection to the WebSphere MQ queue manager.

Create II	B Monito	or					
Logging	Reco	rding	Restart-	Recovery	Se	curity	Streaming Options
General	About	Depen	dencies	Fact Optio	ns	IBM MQ	2 IIB Management
	F	assword	•••••)	
Que	ue mana	BROKE	R_HOST}				
Queue manager name:			BROKE	{BROKER_QMGR}			
Que	eue mana	1414					
	Que	BROKE	{BROKER_QUEUE}				
Server co	nnectior	BROKE	{BROKER_CHANNEL}				
User ID: {BROK				R_USER}			
	Deploy Deploy On Help Close						

Figure 4-3. Create IIB Monitor – IBM MQ Tab

Table 4-1. IIB Monitor – IIB MQ Properties					
Property	Description				
Password	User password passed to the queue manager on connect.				
Queue manager host	Queue manager host				
Queue manager name	Name of the queue manager to read IIB statistics messages from (WebSphere MQ server connection).				
Queue manager port	Queue manager port.				
Queue name	Name of the queue to read IIB statistics messages from.				
Server connection channel	Name of server connection channel.				
User ID	User ID passed to queue manager for user authentication, if required, for statistics and resource data collection. Note: The broker status request is issued with the user ID of the CEP server and uses the IBM Integration API, also known as the Configuration Manager Proxy, or CMP, and sometimes referred to as the IBM Integration Bus Java API.				

6. On *General* screen, change the **Name** and **Brief description** to reflect the IIB Monitor Expert functionality.

Create II	B Monito	or						
Logging	Reco	rding	Restart-	Recovery	Secu	urity S	Streaming Options	
General	About	Depe	ndencies	Fact Optic	ns	IBM MQ	IIB Management	
Brief des	cription:	Statist	cs and Acc	ounting info	rmatio	on coming	from IIB	
Context:		IIB_Broker_Services						
DetailLevel:		0						
LogLevel:		0						
Name:		Service_1499347948074						
Poll Interval:		10						
Publish Status:								
			Deploy	Deploy O	n]	Help	Close	

Figure 4-4. Create IIB Monitor – General Tab

7. The following properties are available for the IIB Monitor expert. Review (if updating existing Expert) or configure data elements as follows:

	NOTE:	Dependencies are reserved. Leave blank unless required. Dependencies are comma delimited lists of services within a Managed Node. The lists must be available to the specified service prior to loading. The sequence of service loading is determined by the list.
--	-------	---

	Table 4-2. IIB Monitor – General Properties
Property	Description
Brief description	Short description of the service.
Context	User defined category that will be registered in the Domain Server. Context is displayed as folder icon under each Managed Node.
DetailLevel	 Detail level for message flow statistics collection: 0 only message flow statistics 1 message flow statistics + thread statistics 2 message flow statistics + thread statistics + node statistics 3 message flow statistics + thread statistics + node statistics + terminal statistics
LogLevel	Specifies the logging level - 0 in production - 1 in debug situation
Name	Name that uniquely identifies the service in the Domain Server. Enter or modify the Service Name as required, or in accordance with local guidelines. Variations of names are used when deploying services on multiple Nodes. No spaces or blanks are recommended in Service Name formats. For example IIB_Monitor.
Poll Interval	Interval in seconds to poll the message queue.
Publish Status	Include status data in published metrics (requires integration API).

Create IIB Mor	itor							
Logging Re	cording	Restart-	Recovery	Sec	urity	Str	reaming C	Options
General Abou	t Depe	endencies	Fact Optic	ons	IBM M	IQ	IIB Mana	agement
Package Tit Package vende								
Package versio	n: 6.1.1							
		Deploy	Deploy O	n	H	elp		Close

Figure 4-5. Create IIB Monitor – About Tab

Table 4-3. IIB Monitor – About Properties				
Property	Description			
Package Title	Implementation title of source package.			
Package vendor	Name of implementation vendor.			
Package version	Package version as assigned by the vendor.			

Create II	B Monitor						X
Logging	Recording	Restart-	Recovery	Secur	ity S	treaming Op	otions
General	About Dep	About Dependencies Fact Options IBM MQ IIB Management					
	dependencies: dependencies:						
		Deploy	Deploy O	n	Help	Cl	ose

Figure 4-6. Create IIB Monitor – Dependencies Tab

Table 4-4. IIB Monitor – Dependencies Properties						
Property	Property Description					
Platform dependencies	Platform dependencies Comma separated list of operating system platforms this expert is dependent on.					
Service Dependencies	Service Dependencies Comma separated list of services this expert is dependent on.					

Create II	B Monito	or						
Logging	Reco	rding	Restart-	Recovery	Sec	urity S	treaming Options	
General	About	Depe	ndencies	Fact Optic	ons	IBM MQ	IIB Management	
Exclude [Exclude Expire Filter (regexp):							
	Exclude	Fact Filt	ers:					
	Expir	e facts(r	ms): 0					
	Fact H	listory S	ize: 0					
Fac	Fact History Time (ms): 0							
	Fact s	ervice a	lias:					
Include I	xpire Filt	er (rege	xp):					
	Include	Fact Filt	ers:					
	Lock F	act Hist	ory:					
			Deploy	Deploy O	n	Help	Close	

Figure 4-7. Create IIB Monitor – Fact Options Tab

	Table 4-5. IIB Monitor – Fact Options Properties
Property	Description
Exclude Expire Filter (regexp)	Facts that match the specified regular expression are not expired.
Exclude Fact Filters	Comma separated list of fact paths to exclude during publishing. For example: *SYSTEM*, *FactName*
Expire facts(ms)	User-defined time in which facts that have not been updated within a specific time automatically expire (in milliseconds). The default is 0, which means never expire. However, in most applications, 0 should not be used. In cases where certain data is no longer published, if 0 is used, these facts will never expire. It is recommended that this value be 50% larger than the sample rate.
Fact History Size	Automatically maintains the specified number of samples for each published fact in memory.
Fact History Time	Automatically maintain fact history not exceeding specified time in milliseconds.
Include Fact Filters	Comma separated list of fact paths to include during publishing. For example: *SYSTEM*, *FactName*
Fact service alias	If supported by the expert, specifies the alternative service name that the expert will publish its facts under.
Include Expire Filter (regexp)	Facts that match the specified regular expression are expired.
Lock Fact History	Enables/disables history collection after accumulating the first history batch up to Fact History Time or Fact History Size which ever limit is reached first. If disabled newer history samples replace older on a rolling basis.

Create II	B Monito	r							X
Logging General	Recor		Restart- ndencies	Recovery Fact Optio		curity IBM MO	Streaming Options IIB Management		
IIB Management Host: {BROKER_HOST}									
IIB Ma	nagemer	nt Port:	4414						
Manager	ment Pas	sword:	•••••	•••••	••				
Manag	gement U	ser ID:	{BROKER_	USER}					
	U	se SSL:							
			Deploy	Deploy O	n	He	lp	Clo	se

Figure 4-8. Create IIB Monitor – IIB Management Tab

Table 4-6. IIB Monitor – IIB Management Properties				
Property Description				
IIB Management Host	Host name for the IIB management server.			
IIB Management Port Listener port for the IIB management server.				
Management Password Password used when connecting to the IIB management server.				
Management User ID User ID used when connecting to the IIB management server.				
Use SSL	Use SSL when connecting to the IIB management server.			

Ŵ	NOTE:	This tab is used to configure broker status requests. The status collection is dependent on the broker Integration API version and the broker version. Broker version 10 and higher uses an HTTP protocol for the API transport layer and is not dependent on presence of MQ. Because of that, the Integration API version 10 and later transparently converts client application MQ API calls to HTTP calls. Lower version brokers, such as 8 and 9, are MQ dependent and the associated Integration API does not change MQ API calls. If the AutoPilot CEP node has Integration API v10 installed and you are using a V8 or V9 broker which does not use HTTP, then the broker status requests from the IIB Expert on the CEP node will fail. (Refer to section 2.1.)
---	-------	---

Create IIB Monitor				
General About D Logging Recordin	ependencies g Restart-	Fact Option Recovery	ns IBM Security	MQ IIB Management Streaming Options
Audit:				
Log name:	services			
Log service activity:				
Log size (bytes):	200000			
	Deploy	Deploy Or	۱	Help Close

Figure 4-9. Create IIB Monitor – Logging Tab

	Table 4-7. IIB Monitor – Logging Properties					
Property	Description					
Audit	Enable/Disable service audit trace. Default is disabled.					
Log Name	Log name associated with the service. The default name is Services, but may be changed as required. (Example: Task_Progress_Process_Log)					
Log service activity	Enable/Disable service activity trace. Default is disabled.					
Log size (bytes)	Log size in bytes. Real log size is the maximum value of the server.log.size and logsize.					

Create IIB Monitor					_ 🗆 🗙
General About Depen	dencies	Fact Optio	ns IBN	1 MQ	IIB Management
Logging Recording	Restart-	Recovery	Security	St	treaming Options
Anomaly Deviation Limit:	2.2				
Exclude Filter (regexp):					
Fact Anomaly Frequency:	10				
Fact State Frequency:	10				
Fact Summary Frequency:	50				
Include Filter (regexp):					
Record Fact Anomalies:					
Record Fact History:					
Record Fact State:					
Record Fact Summary:					
Storage for Anomalies:	{server.fa	acts.anomaly	jdbc.table	e}	
Storage for History:	{server.fa	acts.history.jo	lbc.table}		
Storage for State:	{server.fa	acts.state.jdb	c.table}		
Storage for Summary:	{server.fa	acts.summar	/.jdbc.tab	le}	
Summary Interval (ms):	900000				
De	eploy	Deploy O	n	Help	Close

Figure 4-10. Create IIB Monitor – Recording Tab

Table 4-8. IIB Monitor – Recording Properties		
Property	Description	
Anomaly Deviation Limit	The number of standard deviations from the mean at which the value is considered an anomaly. For example, a value of 2.2 is 2.2 standard deviations. Requires fact recording to be configured (although not actually recording).	
Exclude Filter (regexp)	A regular expression filter to exclude certain facts from being written to the database. Facts have the format expert\class\instance\leaf=value such as in the example Servers\Linux\Serv7\processes=40.	
Fact Anomaly Frequency	The frequency of fact updates at which anomaly calculation is done. A value of 10 indicates every 10^{th} sample. A value of 1 would analyze every fact update to determine if it was an anomaly.	
Fact State Frequency	If Record Fact State is enabled, the value entered here specifies how often the Fact State is updated.	
Fact Summary Frequency	If Record Fact Summary is enabled, used to write an intermediate summary record every X^{th} update to the fact during the Summary Interval. In this example, every 50 th update to the fact an intermediate summary record is recorded. This is done to avoid waiting 15 minutes for a summary record to appear in the summary table.	
Include Filter (regexp)	A regular expression filter to include certain facts being written to the database. Same format as described for the exclude filter.	

	Table 4-8. IIB Monitor – Recording Properties			
Property	Description			
Record Fact Anomalies	If enabled, records every fact anomaly into the Anomaly database. The exclude/include filters are respected. Requires fact recording to be configured (although not actually recording).			
Record Fact History	If enabled, records every fact change into the History database. The exclude/include filters are respected. To define database tables and set AutoPilot options, refer to <i>AutoPilot M6 User's Guide with Service Update 8</i> , section 4.5.4.1.			
Record Fact State	If enabled, records the last value published (current state) into the state database and restores that value when the CEP Server is stopped and restarted. The exclude/include filters are respected. To define database tables and set AutoPilot options, refer to <i>AutoPilot M6 User's Guide</i> , section 4.5.4.1.			
Record Fact Summary	If enabled, records summary record at the interval designated in the Summary Interval (ms) field into the Summary database. The exclude/include filters are respected. To define database tables and set AutoPilot options, refer to <i>AutoPilot M6</i> <i>User's Guide</i> , section 4.5.4.1.			
Storage for Anomalies	Database table where the Fact Anomalies data is stored.			
Storage for History	Database table where the Fact History data is stored.			
Storage for State	Database table where the Fact State data is stored.			
Storage for Summary	Database table where the Fact Summary data is stored.			
Summary Interval (ms)	If Record Fact Summary is enabled, designates the interval of time in ms for which baseline numbers for each numeric fact are computed. Summary Interval is only in affect when CEP instance is running in record mode (ATPNODE –record). Default 900000 is 15 minutes, which means maintain a baseline of statistics for each numeric fact for a period of 15 minutes and write a record to the database. At the end of interval fact statistics is reset and the baseline collection starts again.			

Create II	B Monito	or								
General	About	Depen	dencies	Fact Optic	ns	IBM N	/IQ	IIB Man	agement	
Logging	Reco	rding	Restart-	Recovery	Se	curity	St	reaming	Options	
		start: 🔽 istry: 🔽								
Synchro	nous Cor	ntrol: 🔽								
		De	eploy	Deploy O	n	ŀ	lelp		Close	

Figure 4-11. Create IIB Monitor – Restart-Recovery Tab

Table 4-9. IIB Monitor – Restart-Recovery Properties		
Property Description		
Automatic Start	Enable/disable automatic start.	
Save in Registry	Persistent services are saved in Registry.xml file. Default is enabled.	
Synchronous Control Enable/Disable synchronous service initiation.		

Create IIB Mor	nitor					. 🗆 🗙
General Ab Logging	oout Depe Recording	endencies Restart-	Fact Optio Recovery	ns IBM N Security		lanagement g Options
Inherit permiss	sions from own	er: 🔽				
	Own	er: ଌ Admin				Change
P	ermissions (Bas	e).		ange 🔲 Delet ange 🔲 Delet		
Permissions	(Supplementar	y):	Add			
		De	ploy De	ploy On	Help	Close

Figure 4-12. Create IIB Monitor – Security Tab

	Table 4-10. IIB Monitor – Security Properties			
Property	Description			
Inherit Permission from Owner	Enable/disable inherit permission from owner's permission masks. Default is enabled.			
Owner	User that owns the object.			
Permissions (Base)	Permissions for users in the same group and required.	l users in other groups. Enable/disable as		
	Group:	Others:		
Read	Group members may read/view attributes of an object.	Other users may read/view attributes of an object.		
Change	Group members may change the attributes of an object.	Other users may change the attributes of an object.		
Delete	Group members may delete the object. Other users may delete the object.			
Control	Group members may execute control actions such as start, stop, and disable. Other users may execute control action such as start, stop, and disable.			
Execute	Group members may execute operational commands on the object. Other users may execute operational commands on the object.			
Permissions (Supplementary)	Adds additional users and groups.			

Create IIB Monitor
General About Dependencies Fact Options IBM MQ IIB Management
Logging Recording Restart-Recovery Security Streaming Options
Application name:
Data center name:
Derived metrics filter: Select Clear
Exclude filter (regexp):
Include filter (regexp):
Interval of derived metrics: 60000
Location:
Stream derived metrics:
Stream Facts:
Streaming configuration: com.nastel.autopilot
Deploy Deploy On Help Close

Figure 4-13. Create IIB Monitor – Streaming Options Tab

Table 4-11. IIB Monitor – Streaming Options Properties		
Property	Description	
Application name	Application name	
Data center name	Data center name	
Derived metrics filter	Click Select to select an existing filter or create a new one.	
Exclude filter (regexp)	Ignore facts that match specified regular expression; that is, do not stream facts that match the regexp.	
Include filter (regexp)	Only stream the facts that match specified regular expression.	
Interval of derived metrics	Time interval, in milliseconds, to send fact derived metrics.	
Location	Sets server location if different from the default.	
Stream derived metrics	Enable/disable derived metrics streaming.	
Stream Facts	Enable/disable fact streaming.	
Streaming configuration	Indicates where the data streams. The default is com.nastel.autopilot .	

This page intentionally left blank

Chapter 5: AP/IIB Statistics Expert Metrics

This section describes the AP/IIB Statistics Expert metrics collected by the expert coming from the IIB statistics messages. They are published as facts and are available under each expert. Once published, these facts can be included in one or more AutoPilot Business views for validation, automation, notifications, logging and alerts. The specific facts may vary slightly by version of broker and options selected during configuration.

5.1 Message Flow Statistics Facts

Each message flow produces a set of statistics, which are published by AutoPilot as the following facts:

Table 5-1. Message Flow Statistics Facts			
Property	Description		
AccountingOrigin	Accounting origin		
BrokerLabel	Broker name		
BrokerUUID	Broker universal unique identifier		
CPUTimeWaitingForInputMessage	Total CPU time spent waiting for input messages in microseconds		
ElapsedTimeWaitingForInputMessage	Total elapsed time spent waiting for input messages in microseconds		
EndDate	Interval end date		
EndTime	Interval end time		
ExecutionGroupName	Execution group name		
ExecutionGroupUUID	Execution group universal unique identifier		
MaximumCPUTime	Maximum CPU time spent processing an input message in microseconds		
MaximumElapsedTime	Maximum elapsed time spent processing an input message in microseconds		
MaximumSizeOfInputMessages	Maximum input message size in bytes		
MessageFlowName	Message flow name		
MinimumCPUTime	Minimum CPU time spent processing an input message in microseconds		
MinimumElapsedTime	Minimum elapsed time spent processing an input message in microseconds		
MinimumSizeOfInputMessages	Minimum message input size in bytes		
NumberOfThreadsInPool	Number of threads in pool		
StartDate	Interval start date		
StartTime	Interval start time		
TimesMaximumNumberofThreadsReached	Number of times the maximum number of threads is reached		
TotalCPUTime	Total CPU time spent processing input messages in microseconds		
TotalElapsedTime	Total elapsed time spent processing input messages in microseconds		
TotalInputMessages	Total number of messages processed		

Table 5-1. Message Flow Statistics Facts		
Property	Description	
TotalNumberOfBackouts	Number of transaction backouts	
TotalNumberOfCommits	Number of transaction commits	
TotalNumberOfErrorsProcessingMessages	Number of errors processing a message	
TotalNumberOfMessagesWithErrors	Number of messages that contain errors	
TotalNumberOfMQErrors	Number of MQGET errors (MQInput node)	
TotalNumberOfTimeOutsWaitingForRepli esToAggregateMessages	Number of timeouts processing a message (AggregateReply node only)	
TotalSizeOfInputMessages	Total size of input messages in bytes	

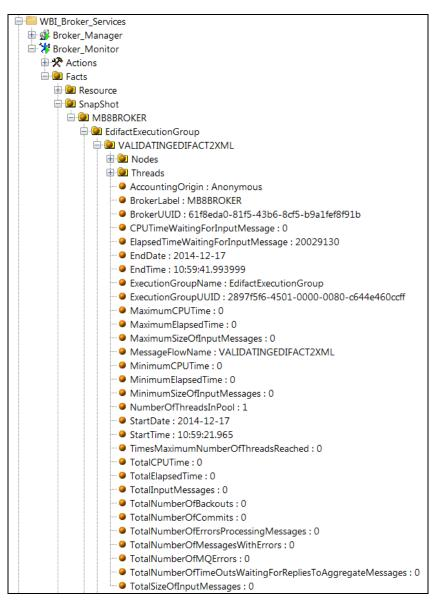


Figure 5-1. Message Flow Statistics Facts

5.2 Thread Statistics Facts

The thread statistics are disabled by default in the IIB Statistics Expert. To include the thread statistics, the Parameter DetailLevel in the General tab has to be set to the integer value "2" (without quotation marks). Each set of thread statistics for a message flow result in publishing the following facts:

Table 5-2. Thread Statistics Published Facts		
Property	Description	
CPUTimeWaitingForInputMessage	Total CPU time spent waiting for input messages in microseconds.	
ElapsedTimeWaitingForInputMessage	Total elapsed time spent waiting for input messages in microseconds.	
MaximumSizeOfInputMessages	Maximum size of input messages in bytes.	
MinimumSizeOfInputMessages	Minimum size of input messages in bytes.	
Number	Relative thread number in pool.	
TotalCPUTime	Total CPU time spent processing input messages in microseconds.	
TotalElapsedTime	Total elapsed time spent processing input messages in microseconds.	
TotalSizeOfOutputMessages	Total size of output messages in bytes.	
TotalNumberOfInputMessages	Total number of messages processed by thread.	

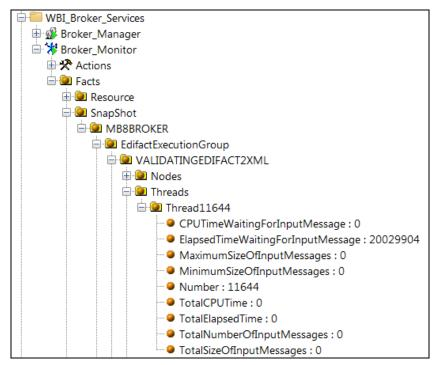


Figure 5-2. Thread Statistics Facts

5.3 Node Statistics Facts

An IIB message flow node is a processing step in a message flow. It can be a built-in node, a userdefined node, or a subflow node. A message flow node receives a message, performs a set of actions against the message, and optionally passes the original message, and none or more other messages, to the next node in the message flow. There are many message flow node types, including WebSphere MQ (e.g., MQInput, MQOutput, MQReply, MQGet), Web Services (e.g., SOAPInput, SOAPInput), Transformation (e.g., Compute, Mapping), Routing, Database, and Java, File.

The node statistics are disabled by default in the IIB Statistics Expert. To include the node statistics, the parameter DetailLevel in the General tab has to be set to the integer value "1" (without quotation marks). Each set of node statistics for a message flow result in the publishing of the following facts:

Table 5-3. Node Statistics Published Facts		
Property	Description	
CountOfInvocations	Total number of messages processed by this node	
Label	Name of node (Label)	
MaximumCPUTime	Maximum CPU time spent processing input messages in microseconds	
MaximumElapsedTime	Maximum elapsed time spent processing input messages in microseconds	
MinimumCPUTime	Minimum CPU time spent processing input messages in microseconds	
MinimumElapsedTime	Minimum elapsed time spent processing input messages in microseconds	
NumberOfInputTerminals	Number of input terminals	
NumberOfOutputTerminals	Number of output terminals	
TotalCPUTime	Total CPU time spent processing input messages in microseconds	
TotalElapsedTime	Total elapsed time spent processing input messages in microseconds	
Туре	Type of node	

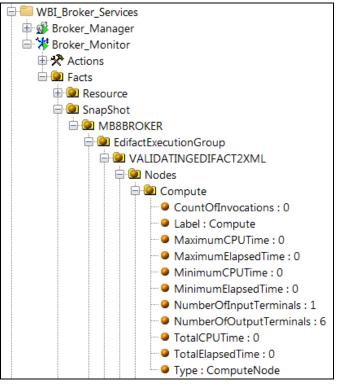


Figure 5-3. Node Statistics Facts

5.4 Terminal Statistics Facts

The terminal statistics are disabled by default in the IIB Statistics Expert. To include the terminal statistics, the parameter DetailLevel in the General tab has to be set to the integer value "3" (without quotation marks). Terminals refer to the input and output terminals or connector points on the input and output side of a message flow processing box, like wiring connection points for chips on a printed circuit board. Each terminal on a message flow node, results in a set of statistics being published as the following facts:

Table 5-4. Terminal Statistics Published Facts		
Property Description		
CountOfInvocations	Number of times that a message is propagated through this terminal	
Label	Terminal name (e.g., failure, in, out, out1)	
Туре	Terminal type (input or output)	




Figure 5-4. Terminal Statistics Facts

5.5 Status Published Facts

Each status statistic publishes the following facts. Drill down to view additional status facts for items in the tree.



The status collection is dependent on the broker Integration API version and the broker version. Broker version 10 and higher uses an HTTP protocol for the API transport layer and is not dependent on presence of MQ. Because of that, the Integration API version 10 and later transparently converts client application MQ API calls to HTTP calls. Lower version brokers, such as 8 and 9, are MQ dependent and the associated Integration API does not change MQ API calls. If the AutoPilot CEP node has Integration API v10 installed and you are using a V8 or V9 broker which does not use HTTP, then the broker status requests from the broker status requests from the IIB Expert on the CEP node will fail. (Refer to <u>section 2.1</u>.)

Table 5-5. Status Published Facts		
Property	Description	
broker_name	Name of the broker.	
broker_status	State of the broker.	
build	The internal build identifier for the broker.	
desc	The description assigned to the broker at creation.	
mode	The execution options in effect for the broker.	
osarch	Type of OS architecture.	
osname	Name of operating system.	
version	Version of the broker.	

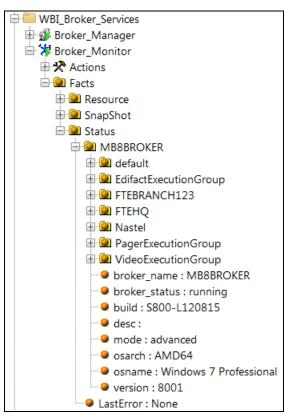


Figure 5-5. Status Published Facts

5.6 Resource Published Facts

Each resource statistic publishes the following facts. Drill down to view additional resource info for items in the tree (CICS, etc.).

Table 5-6. Resource Published Facts		
Property	Description	
brokerLabel	The broker name.	
brokerUUID	The broker unique identifier.	
collectionStartDate	The start date of the collection interval.	
collectionStartTime	The start time of the collection interval.	
endDate	The end date of the collection interval.	
endTime	The end time of the collection interval.	
executionGroupName	The execution group name.	
executionGroupUUID	The execution group unique identifier.	
StartDate	The date the execution group was last started.	
StartTime	The time the execution group was last started	
timezone	The time zone of the collection interval.	

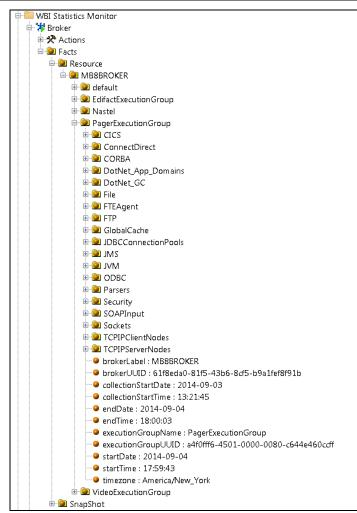


Figure 5-6. Resource Published Facts

This page intentionally left blank

Appendix A: References

A.1 Nastel Documentation

Table A-1. Nastel Documentation		
Document Number (or higher)	Title	
M6/INS 623.001	AutoPilot M6 Installation Guide	
M6/USR 624.001	AutoPilot M6 User's Guide	
M6WMQ 600.003	AutoPilot M6 Plug-in for WebSphere MQ	
M6WMQ/ADM 658.001	AutoPilot M6 for WebSphere MQ Administrator's Guide	
M6WMQ/INS 658.001	AutoPilot M6 for WebSphere MQ Installation Guide	
M6/OSM 600.002	AutoPilot M6 Operating System Monitors Installation and User's Guide	
AP/TEMS 110.003	AutoPilot Plug-in for TIBCO EMS	
AP/OR 100.005	AutoPilot/Oracle Plug-in Guide	
AP/IT JMX 430.001	AutoPilot/JMX Plug-in Guide	

A.2 IBM Documentation

SC33-1872 WebSphere MQ Intercommunications

SC33-1369 WebSphere MQ MQSC Command Reference

SC34-5456 WebSphere MQ Using Java

http://www-

947.ibm.com/support/entry/portal/documentation_expanded_list/websphere/websphere_message_broker? productContext=-2089662493

http://www.ibm.com/software/ts/mqseries/support/summary/javasupp.html

http://www-03.ibm.com/software/products/en/ibm-integration-bus

http://www.eclipse.org

http://www-01.ibm.com/support/knowledgecenter/SSKM8N/mapfiles/product_welcome.html

 $\underline{ftp://ftp.software.ibm.com/software/integration/wbibrokers/docs}$

A.3 Java™

http://www.oracle.com/technetwork/java/javase/tech/javamanagement-140525.html http://www8.hp.com/us/en/products/servers/hp-ux.html#.VItJNmx0yos http://www.oracle.com/technetwork/java/index.html This page intentionally left blank

Appendix B: Conventions

B.1 Typographical Conventions

Table B-1. Typographical Conventions		
Convention	Description	
Blue/Underlined	Used to identify links to referenced material or websites. Example: <u>support@nastel.com</u>	
Bold Print	Used to identify topical headings, glossary entries, and to identify toggle or buttons used in procedural steps. Example: Click EXIT .	
Italic Print	Used to place emphasis on a title, menu, screen name, or other categories.	
Monospaced Bold	Used to identify keystrokes/data entries, file names, directory name etc.	
Monospaced italic	Used to identify variables in an address location. Example: [<i>C</i> :\ <i>AutoPilot_Home</i>]\documents. Where the portion of the address in the brackets [] is variable.	
Monospaced Text	Used to identify addresses, commands, scripts etc.	
Normal Text	Typically used for general text throughout the document.	
Table Text	Table text is generally a smaller size to conserve space. 10, 9, and 8 point type is used in tables throughout the AutoPilot product family of documents	

B.2 Naming Conventions

Naming conventions have been adjusted to accommodate IBM's re-naming of MQSeries products to WebSphere MQ.

Nastel has adapted AutoPilot products to reflect IBM's product naming changes. In the redesign of AutoPilot, we have also better defined many elements within the AutoPilot product line.

Table B-2. AutoPilot Related Naming Conventions		
Old Name	New Name	
AutoPilot/MQSI	AutoPilot for WebSphere MQI	
MQSeries Plug-in for AutoPilot	WebSphere MQ Plug-in for AutoPilot	
MQControl	AutoPilot for WebSphere MQ	
MQSeries	WebSphere MQ (IBM)	

This page intentionally left blank

Glossary

Application: A logical collection of software components that perform a business function, running on a specific server.

AutoPilot M6: Nastel Technologies' Enterprise Application Management Platform. AutoPilot M6 is designed to monitor and control distributed IT services such as application servers, middleware, user applications, workflow engines, brokers, Service Oriented Architecture (SOA) and Enterprise Service Bus (ESB) based applications and their impact on business services.

AutoPilot M6 for WMQ: Nastel Technologies' WebSphere MQ management solution. Re-designated as M6 for WMQ with release 6.0, prior releases retain the AP-WMQ or MQControl trademark.

AutoPilot M6 Web: AutoPilot M6 Web is a browser-based interface that provides monitoring and operational control over managed resources and applications. It allows users to monitor health, recover from a failure, view historical performance graphs and visualize impacts of a failure.

AutoPilot M6/WebSphere Message Queue Integrator (AP/WMQI): Formerly AP/MQSI

AutoPilot/Message Tracking (AP/MT): Nastel's AutoPilot/Message Tracking plug-in that enables AutoPilot/IT to intercept message exits and forward the statistical data to an AutoPilot expert.

AutoPilot TransactionWorks (AP/TW): Nastel Technologies' transaction and application performance monitoring product.

AutoPilot/WebSphere (AP/WS): AutoPilot/WebSphere plug-into enables AutoPilot to monitor and manage *e*Business applications for continuous operations in addition to its standard features.

BCI: See Byte Code Instrumentation

Binary Large Object (BLOB): A collection of binary data stored as a single entity in a database management system. Blobs are typically images, audio or other multimedia objects, though sometimes binary executable code is stored as a blob. Database support for blobs is not universal.

BLOB: See Binary Large Object.

BSV: See Business View.

Business Transaction: A collection of related transactions that comprise a user-defined business function (e.g. purchase a book, return merchandize, purchase stock). Each of the business activities may be comprised of various workloads.

Business View (**BSV**): A collection of rules that define a desired state of an eBusiness environment. Business Views can be tailored to present information in the form most suited to a given user, as defined by the user.

Byte Code Instrumentation (BCI): The process of adding small portions of Java byte code around methods of a Java class. The added code performs tasks such as time spent or CPU utilization within the monitored class.

CEP (Complex Event Processing) Server: A container that can host any number of AutoPilot services such as experts, managers, policies, etc. (Called managed node prior to AutoPilot M6 Service Update 6.)

Client: Any programming component that uses the AutoPilot infrastructure; for example, the AutoPilot Console.

Common Object Request Broker Architecture (CORBA): A standard defined by the Object Management Group that enables software components written in multiple computer languages and running on multiple computers to work together. It can be invoked from a Web browser using CGI scripts or applets.

Composite Application: A collection of applications that collaborate or communicate with each other (have related sessions).

Console: The console acts as the graphical interface for AutoPilot.

Contacts: A subordinate to a given Manager or Expert.

CORBA: See Common Object Request Broker Architecture.

Data Source Name (DSN): The logical name that is used by Open Database Connectivity (ODBC) to refer to the drive and other information that is required to access data. The name is use by Internet Information Services (IIS) for a connection to an ODBC data source, (Example: Microsoft SQL Server database). The ODBC tool in Control Panel is used to set the DSN. When ODBC DSN entries are used to store the connection string values externally, you simplify the information that is needed in the connection string. This makes changes to the data source completely transparent to the code itself.

Data Space: A range of up to two gigabytes of contiguous virtual storage addresses that a program can directly manipulate. Unlike an address space, a data space can hold only data; it does not contain common areas or system data or programs.

Decision Support System (DSS): An AutoPilot-based service designed to monitor, store, and display any event information generated by AutoPilot enabled middleware and applications.

Deploy: To put to use, to position for use or action.

Domain Server: A specialized managed node that maintains the directory of managed nodes, experts etc. The domain server is also capable of hosting experts, managers etc

DSN: *See* Data Source Name.

DSS: See Decision Support System.

Event: An *Event* is something that happens to an object. Events are logged by AutoPilot and are available for use by AutoPilot Policies or the user.

EVT: Event Log file extension (for example.evt).

Expert: Services that monitor specific applications such as an applications server, Web server or specific components within the applications (example, channels in MQSeries). Experts generate facts.

Fact: Single pieces of data that has a unique name and value. One or more facts are used to determine the health of the object, application or server.

Graphical User Interface (GUI): A type of environment that represents programs, files, and options by means of icons, menus, and dialog boxes on the screen. The user can select and activate these options by pointing and clicking with a mouse or, often, with the keyboard. Because the graphical user interface provides standard software routines to handle these elements and report the user's actions (such as a mouse click on a particular icon or at a particular location in text, or a key press); applications call these routines with specific parameters rather than attempting to reproduce them from scratch.

GUI: See Graphical User Interface.

HAQS: See High Availability Queuing Service.

Heap: In Java programming, a block of memory that the Java virtual machine uses at run time to store Java objects. Java heap memory is managed by a garbage collector, which automatically de-allocates Java objects that are no longer in use

High Availability Queuing Service (HAQS): A component of AutoPilot consisting of two policies that provide automatic queue fail-over for WebSphere MQ applications, provide high availability of WebSphere MQ resources such as queues and channels, and ensure automatic recovery of WebSphere MQ channels.

IIS: See Internet Information Services.

Independent Software Vendor (ISV): A business term for companies specializing in making or selling software, usually for niche markets.

Initial Program Load (IPL): The process of loading system programs and preparing a system to run applications.

Interactive System Productivity Facility (ISPF): An IBM licensed program that serves as a full-screen editor and dialog manager. Used for writing application programs. It provides a means of generating standard screen panels and interactive dialogues between the application programmer and terminal user.

Internet Information Services (IIS): Microsoft's brand of Web server software, utilizing HTTP to deliver World Wide Web documents. It incorporates various functions for security, allows CGI programs, and also provides for Gopher and FTP services.

IPL: *See* Initial Program Load.

ISPF: See Interactive System Productivity Facility.

ISV: *See* Independent Software Vendor.

Java: A platform-independent, object-oriented programming language developed and made available by Sun Microsystems.

Java Database Connectivity (JDBC): Provides universal data access from the Java programming language. Using the JDBC 2.0 API, you can access virtually any data source, from relational databases to spreadsheets and flat files. JDBC technology also provides a common base on which tools and alternate interfaces can be built. The JDBC *Test Tool* that was developed by Merant and Sun Microsystems may be used to test drivers, to demonstrate executing queries and getting results, and to teach programmers about the JDBC API.

Java Developer's Kit (JDK): A set of software tools developed by Sun Microsystems, Inc., for writing Java applets or applications. The kit, which is distributed free, includes a Java compiler, interpreter, debugger, viewer for applets, and documentation.

Java Management Extensions (JMX): An open technology for management and monitoring that can be deployed wherever management and monitoring are needed. By design, this standard is suitable for adapting legacy systems, implementing new management and monitoring solutions and plugging into those of the future.

Java Messaging Service (JMS): a Java Message Oriented Middleware API for sending messages between two or more clients.

Java Platform, Enterprise Edition (Java EE): The industry standard for developing portable, robust, scalable and secure server-side Java applications. Building on the solid foundation of Java SE, Java EE provides Web services, component model, management, and communications APIs that make it the industry standard for implementing enterprise class service-oriented architecture (SOA) and Web 2.0 applications.

Java Naming and Directory Interface (JNDI): Unified interface to multiple naming and directory services for applications based on Java technology.

Java Run-time Environment (JRE): The minimum core Java required to run Java programs.

Java Server Pages (JSP): Technology that enables rapid development of Web-based applications that are platform independent. Java Server Pages technology separates the user interface from content generation enabling designers to change the overall page layout without altering the underlying dynamic content. Java Server Pages technology is an extension of the Java Servlet technology.

Java Virtual Machine (JVM): The "virtual" operating system that Java-written programs run. The JVM is a hardware- and operating system-independent abstract computing machine and execution environment. Java programs execute in the JVM where they are protected from malicious programs and have a small compiled footprint.

JCL: See Job Control Language.

JDBC: *See* Java Database Connectivity.

JDK: See Java Developer's Kit.

JMS: See Java Messaging Service.

JMX: See Java Management Extensions.

JNDI: See Java Naming and Directory Interface.

Job Control Language (JCL): A control language that is used to identify a job to an operating system and to describe the job's requirements.

JRE: See Java Run-time Environment.

JSP: See Java Server Pages.

JVM: See Java Virtual Machine.

Logical Unit of Work (LUW): A collection of operations and messages within a session that should be considered to be a single unit of work (all or nothing property). These are generally delimited by BEGIN/COMMIT calls.

LUW: See Logical Unit of Work.

Managed Node: Containers that are capable of hosting any number of AutoPilot services, such as experts, managers, policies etc.

Manager: Managers are the home or container for policies. All business views must reside on managers, and manager must be deployed prior to deploying a business view or policy.

Message: A physical message being transported through the TPN.

Message-Oriented Middleware (MOM): A category of inter-application communication software that relies on asynchronous message passing as opposed to a request/response metaphor.

Message Queue Interface (MQI): Part of IBM's Networking Blueprint. It is a method of program-toprogram communication suitable for connecting independent and potentially non-concurrent distributed applications.

MOM: See Message-Oriented Middleware.

MQI: See Message Queue Interface.

MQSeries: IBM's message queuing product. Renamed by IBM as WebSphere MQ.

Naming Service: A common server records "names" of objects and associates them with references, locations and properties.

Object Request Broker (ORB): In object-oriented programming, software that serves as an intermediary by transparently enabling objects to exchange requests and responses.

ORB: See Object Request Broker.

Orbix: CORBA product distributed by IONA Technologies.

Package Manager: The command line utility that allows users to list, install, uninstall, verify, and update AutoPilot installation on any Managed Node.

PKGMAN: See Package Manager Utility included in AutoPilot products.

Policy/Business Views: A collection of one or more sensors. Business views are used to visually present the health and status of the different systems as well as automatically issue remedial actions.

Resource: An entity on which transactions are executed or a medium of exchange. Examples include queue, DB table, file, JMS topic.

Resource Manager: An entity that is managing a collection of resources. Examples include a WMQ Queue Manager, Application Server, Database Server.

Sensor: A rule that is used to determine the health of an object or application based on one or more facts. Actions can then be issued, based on the health.

Server: A physical or virtual node within a TPN that hosts all transaction processing activity.

Service Level Agreement (SLA): A formal written agreement made between two parties: the service provider and the service recipient. The SLA itself defines the basis of understanding between the two parties for delivery of the service itself. The document can be quite complex, and sometimes underpins a formal contract. The contents will vary according to the nature of the service itself, but usually includes a number of core elements, or clauses.

Service-Oriented Architecture (SOA): An evolution of distributed computing and modular programming. SOAs build applications out of software services. Services are relatively large, intrinsically unassociated units of functionality, which have no calls to each other embedded in them. They typically implement functionalities most humans would recognize as a service, such as filling out an online application for an account, viewing an online bank statement, or placing an online book or airline ticket order. Instead of services embedding calls to each other in their source code, protocols are defined which describe how one or more services can talk to each other. This architecture then relies on a business process expert to link and sequence services, in a process known as orchestration, to meet a new or existing business system requirement.

Session: A specific period of execution of an application. Examples include the interval during which a database or queue manager connection is active.

Simple Mail Transfer Protocol (SMTP): A TCP/IP protocol for sending messages from one computer to another on a network. This protocol is used on the Internet to route e-mail. *See also* communications protocol, TCP/IP.

SLA: *See* Service Level Agreement.

SMTP: *See* Simple Mail Transfer Protocol.

SOA: See Service-Oriented Architecture.

TCP/IP: *See* Transmission Control Protocol/Internet Protocol.

Time Sharing Option (TSO): An option of the MVS operating system that provides interactive time sharing from remote terminals.

TPN: See Transaction Processing Network.

Transaction: A group of activities targeted at achieving a common goal or a task. Collection of related sessions and LUWs.

Transmission Control Protocol/Internet Protocol (TCP/IP): A protocol developed by the Department of Defense for communications between computers. It is built into the UNIX system and has become the de facto standard for data transmission over networks, including the Internet.

Transaction Processing Network (TPN): A collection of servers engaged in transaction processing activity

TSO: *See* Time Sharing Option.

Virtual Machine: Software that mimics the performance of a hardware device, such as a program that allows applications written for an Intel processor to be run on a Motorola chip. *Also see* Java Virtual Machine.

WebLogic: A Java EE compatible application server platform which enables support for multiple programming models, which includes advanced administration tools and is the ideal foundation for Service Oriented Architecture (SOA).

WebSphere MQ: IBM's message queuing product, formally known as MQSeries.

Websphere_MQ_Manager: A specialized manager capable of hosting one or more WebSphere MQ specific policies, apart from the regular policies.

Wireless Application Protocol (WAP): An open global specification that is used by most mobile telephone manufacturers. WAP determines how wireless devices utilize Internet content and other services. WAP enables devices to link diverse systems contents and controls.

Write to Operator (WTO): An optional user-coded service that allows a message to be written to the system console operator informing the operator of errors and unusual system conditions that may need to be corrected.

WTO: See Write to Operator.